

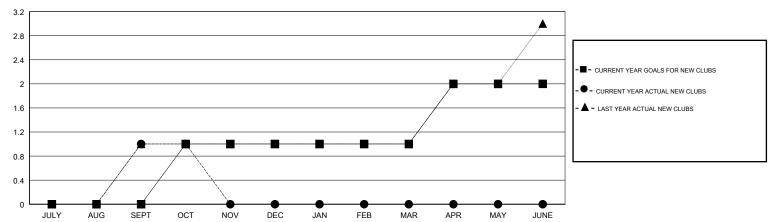
## MONTHLY MEMBERSHIP PROGRESS REPORT

District 35 I

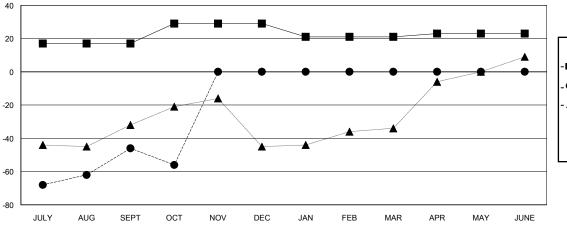
Results as of: 10/31/2017

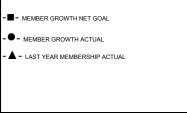
## STACEY JONES **LOCATION FLORIDA GMT CA** Clubs Members RESULTS FOR 2017-2018 RESULTS FOR 2017-2018 NEW CLUB GOAL NEW CLUBS DROPPED CLUBS MEMBER GROWTH NET MEMBER GROWTH DROPPED QUARTER QUARTER GOAL ACTUAL MEMBERS ACTUAL (including transfers) 3 17 58 100 JULY/AUG/SEPT JULY/AUG/SEPT 0 12 19 23 OCT/NOV/DEC OCT/NOV/DEC 0 0 0 -8 0 0 JAN/FEB/MAR JAN/FEB/MAR 0 0 2 0 0 APR/MAY/JUNE APR/MAY/JUNE

## GOALS AND ACTUAL NEW CLUBS CUMULATIVE



## GOALS AND ACTUAL MEMBERS CUMULATIVE





DROPPED CLUBS: 3	
DROPPED MEMBERS	
DECEASED	16
CLUB CANCELLED	14
OTHER	93
TOTAL	123

23 CLUBS OF 51 ADDED 1 OR MORE  NEW MEMBERS  MALE  704 (54.15%)  FEMALE  596 (45.85%)  Women Percentage Fiscal Year Goal: 50%	
NEW MEMBERS	, ,

368 TOTAL FAMILY UNIT MEMBERS CLICK HERE FOR CUMULATIVE MEMBERSHIP DATA 187 FAMILY MEMBERS PAYING HALF DUES